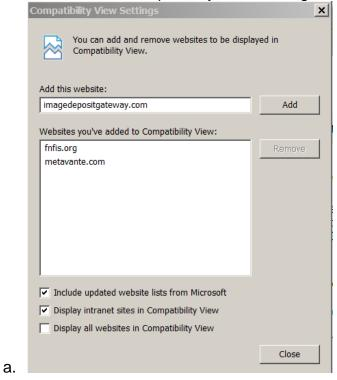
## Internet Explorer 11 Settings for Web Client.

Summary of Changes being performed:

## **Change Compatibility View**

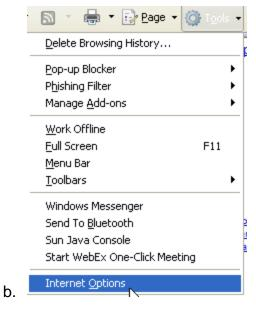
1. Click on Tools, then Compatibility View Settings



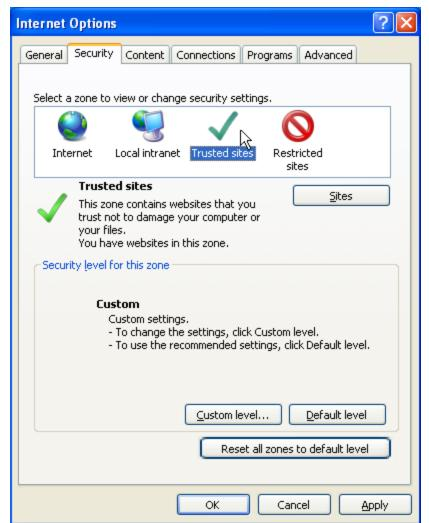
- 2. Click Add and the web address will move down to the Websites box
- Click Close
- 4. If the page does not refresh, close the tab and then reopen.

## **Internet Explorer 11 Settings**

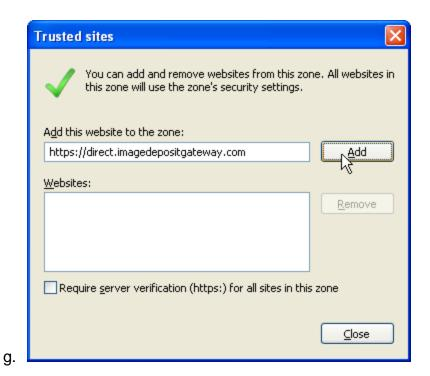
- 1. Adding the site to the Trusted sites zone
- 2. Change the Security settings for the Trusted Sites.
  - To add the site to the Trusted Sites list.
    - a. Click on Tools then Internet Options.



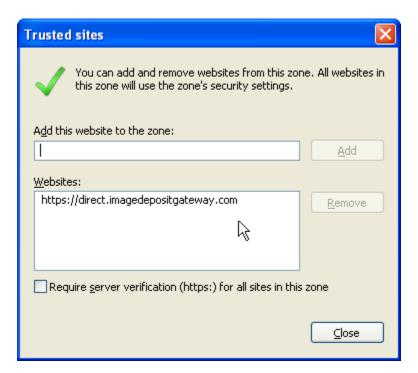
c. Click on the **Security tab**.



- d.
- e. Select (click on) the **Trusted Sites** Zone
- f. Click on the Sites box.



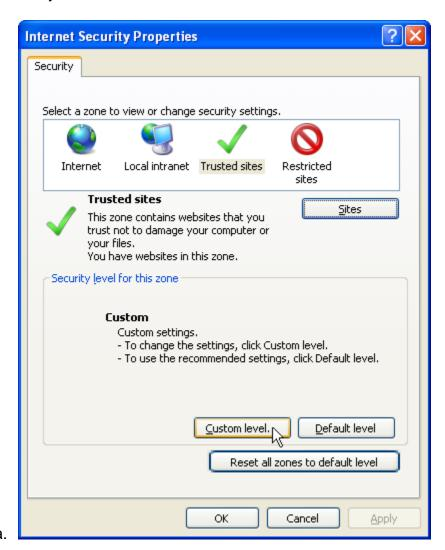
h. If the website <a href="https://direct.imagedepositgateway.com">https://direct.imagedepositgateway.com</a> is not already in the Websites box, click on <a href="Add">Add</a> button to put the site on the list. If it is already in the Websites box, you do not need to do anything, just click Close.



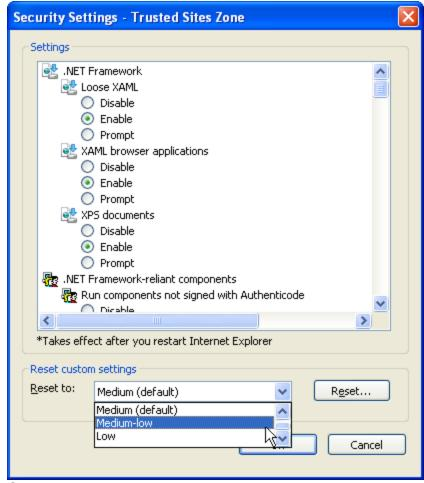
i

j. Click **Close** to return to the Security Tab.

2. Set Security for the Trusted Sites Zone.



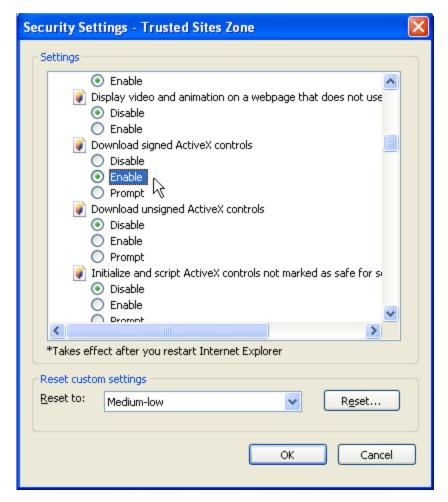
- b. Click on **Custom Level**
- c. Set the Reset To: drop down list to Medium-low



d. Click on Reset to set the level.



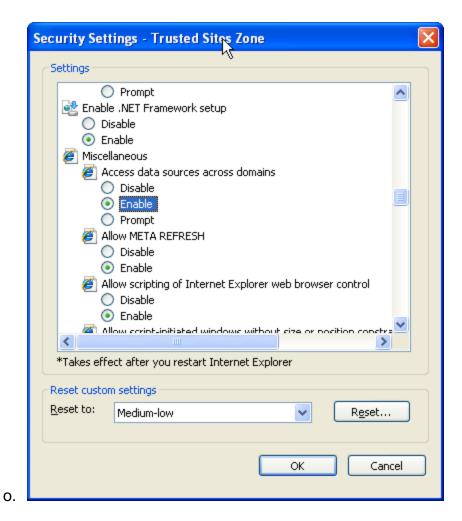
- f. Click YES that you want to change the settings for this zone.
- h. Scroll down to **Download signed ActiveX controls:**
- i. Click **ENABLE**



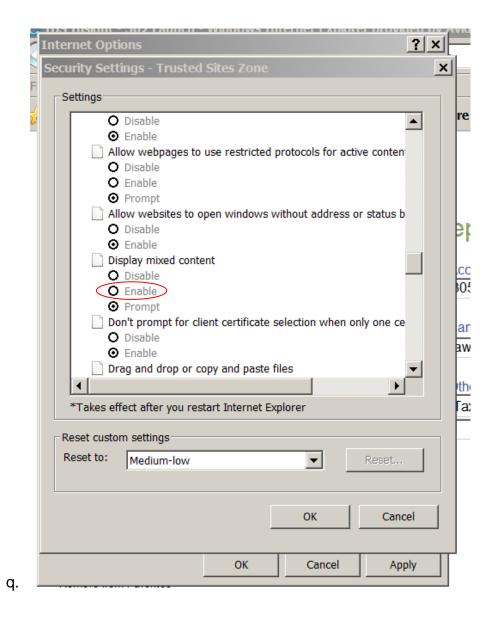
- k. Scroll down to the **Miscellaneous** settings.
- Scroll down to Access data sources across domains (this stops the prompting when you making a deposit)
- m. Set to ENABLE



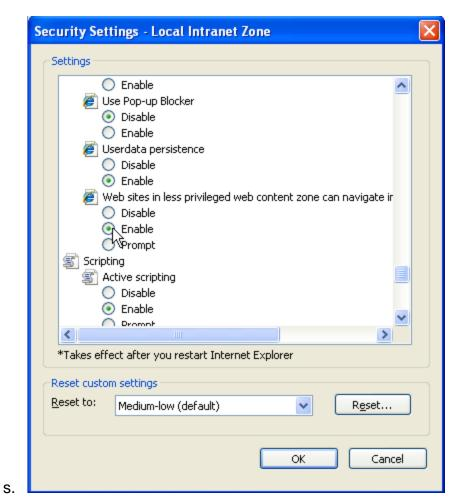
n. prompting if not enabled)



p. In the same Miscellaneous section, scroll to Display Mixed Content and click Enable



r. Scroll down to **Web sites in less privileged web content zone** can navigate in



t. Set to **ENABLE** 

The current Web page is trying to open a site in your Trusted sites list. Do you want to allow this?

Current site: http://direct.imagedepositgateway.com

Trusted site: https://direct.imagedepositgateway.com

Yes No

Warning: allowing this can expose your computer to security risks. If you don't trust the current Web page, choose No.

of prompting if not enabled)

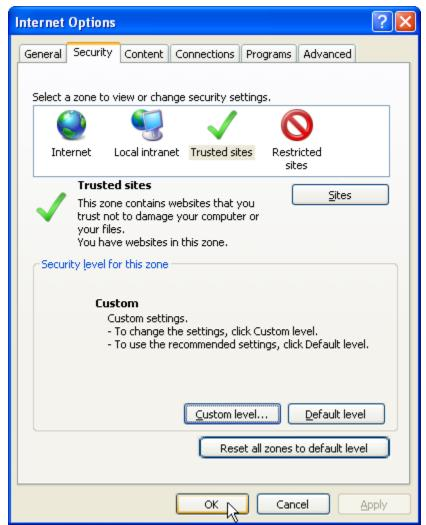
- v. Click OK (not Reset).
- w. Click YES that you want to change the settings for this zone

u.

(Example



Χ.



- z. Click **OK** to finalize the settings and exit
- 3. Close all the browsers (not just the tabs)
- 4. Launch internet explorer and log in.